Template periodic disclosure for the financial products referred to in Article 8, paragraphs 1, 2 and 2a, of Regulation (EU) 2019/2088 and Article 6, first paragraph, of Regulation (EU) 2020/852

Sustainable
investment means
an investment in an
economic activity
that contributes to
an environmental or
social objective,
provided that the
investment does not
significantly harm
any environmental or
social objective and
that the investee
companies follow
good governance

practices.

The EU Taxonomy is a classification system laid down in Regulation (EU) 2020/852 establishing a list of environmentally sustainable economic activities. That Regulation does not lay down a list of socially sustainable economic activities. Sustainable investments with an environmental objective might be aligned with the Taxonomy or not.

Product name: C WORLDWIDE GLOBAL EQUITIES Legal entity identifier: 967600QIGO353E50TF04 Reference period: 01/01/2023 to 31/12/2023

### Environmental and/or social characteristics

Did this financial product have a sustainable investment objective?			
• • 🗆 Yes	● ○ 🕱 No		
It made sustainable investments with an environmental objective:%	It promoted Environmental/Social (E/S) characteristics and while it did not have as its objective a sustainable investment, it had a proportion of% of sustainable investments		
in economic activities that qualify as environmentally sustainable under the EU Taxonomy	with an environmental objective in economic activities that qualify as environmentally sustainable under the EU Taxonomy		
in economic activities that do not qualify as environmentally sustainable under the EU Taxonomy	with an environmental objective in economic activities that do not qualify as environmentally sustainable under the EU Taxonomy		
	with a social objective		
It made sustainable investments with a social objective:%	It promoted E/S characteristics, but did not make any sustainable investments		



# To what extent were the environmental and/or social characteristics by this financial product met?

The Strategy promoted environmental and social characteristics by considering Principal Adverse Impacts (PAI) on sustainability factors (**Principal Adverse Impacts**). The Principal Adverse Impacts Indicators are specified in the Principal Adverse Impacts Statement of the Investment Manager (**the Principal Adverse Impact Statement**). This analysis has been conducted prior to every new investment made.

The Strategy promoted environmental and social characteristics by avoiding investments in companies which at the time of the initial investment in the opinion of the Investment Manager of the Strategy are non-compliant with the 10 principles of the UN Global Compact (UN Global Compact).

The Strategy promoted social characteristics by avoiding investments in investee companies involved in controversial weapons (**Controversial weapons**). This has been screened for on a monthly basis.

The Strategy promoted social characteristics by avoiding investments in companies exceeding a certain level of involvement in military contracting and small arms (**Sector exclusions**). This has been screened for on a monthly basis.

Sustainability indicators measure how the sustainable objectives of this financial product are attained.

#### How did the sustainability indicators perform?

**Principal Adverse Impacts**: Please see the table in the "How did this financial product consider principal adverse impacts on sustainability factors?" section below.

**UN Global Compact**: All investee companies were screened at the time of the initial investment via a third-party data provider, Morningstar Sustainalytics. In the opinion of the Investment Manager of the Strategy no companies were non-compliant with the 10 principles of the UN Global Compact at the time of investment.

**Controversial weapons**: Before an investment was made in an investee company and regularly during the holding period the Strategy has conducted screening of the activities of each investee company to avoid investments in companies involved in controversial weapons. No investee companies involved in controversial weapons were identified via the regular screenings during the holding period.

**Sector exclusions**: Before an investment was made in an investee company and regularly during the holding period the Strategy has conducted screening of the activities of each investee company to avoid investments in companies exceeding a certain level of involvement in specific activities. No investee companies exceeding such level of involvement in specific activities were identified via the regular screenings during the holding period.

Companies that were non-compliant with UNGC		
2023	2022	
0	0	

	Controversial weapons				
Activities	Description of Activities	Level of Involvement	Companies Exceeding Level of Involvement 2023	Companies Exceeding Level of Involvement 2022	
Controversial	Companies involved in the core weapon system of controversial weapons, or components or services of the core weapon system that are considered tailormade and essential for the lethal use of the weapon.	0%	0	0	
Weapons	Companies providing components or services for the core weapon system of controversial weapons, which are either not considered tailor-made or not essential to the lethal use of the weapon	0%	0	0	

	Sector exclusions			
Activities	Description of Activities	Level of Involvement	Companies Exceeding Level of Involvement 2023	Companies Exceeding Level of Involvement 2022
Military Contracting	Companies manufacturing military weapon systems or integral, tailor-made components of these weapons.	5%	0	0
	Company providing tailor- made products or services that support military weapons	5%	0	0
	Companies involved in the manufacturing, distribution, sale, or retail sale of assault weapons.	5%	0	0
Small Arms	Companies involved in the manufacturing, distribution, sale or retail sale of small arms or key components to small arms.	5%	0	0

### ...and compared to previous periods?

The characteristics that are comparable to a previous period are sector exclusions, controversial weapons, and UN Global Compact. It is noteworthy that during the previous period, there were no investee companies exceeding the level of involvement, and this compliance record continues into the present period.

Please see the table in the "How did the sustainability indicators perform?" section above for further details.

The sustainability indicators are not subject to an audit statement or other review by a third party, including for historical comparisons.

The EU Taxonomy sets out a "do not significant harm" principle by which Taxonomyaligned investments should not significantly harm EU Taxonomy objectives and is accompanied by specific Union criteria.

The "do no significant harm" principle applies only to those investments underlying the financial product that take into account the Union criteria for environmentally sustainable economic activities. The investments underlying the remaining portion of this financial product do not take into account the Union criteria for environmentally sustainable economic activities.

Any other sustainable investments must also not significantly harm any environmental or social objectives.

Principal adverse impacts are the most significant negative impacts of investment decisions on sustainability factors relating to environmental, social and employee matters, respect for human rights, anticorruption and antibribery matters.



# How did this financial product consider principal adverse impacts on sustainability factors?

Principal adverse impacts were identified, prioritised, and assessed from a materiality perspective relevant to the specific investment strategy of the Strategy. A proprietary analysis tool based on Principal Adverse Impacts Indicators was applied.

In addition, the Strategy has considered principal adverse impacts through active ownership. Where material adverse impacts have been identified in relation to an investee company, such impacts have in some cases formed the basis for an engagement with the investee company.

The principal adverse impacts of an investee company have been integrated into the investment decision-making process along with other factors such as financial and commercial factors and sustainability risks.

Adverse susta	inability indicator	Metric	Impact 2023
CLIMATE AND	OTHER ENVIRON	MENT-RELATED INDICATORS	
Greenhouse 1. GHG emissions emissions		Scope 1 GHG emissions	14287.938 tonne CO2e
		Scope 2 GHG emissions	7463.424 tonne CO2e
		From 1 January 2023, Scope 3 GHG emissions	534266.2 tonne CO2e
		Total GHG emissions	549846.94 tonne CO2e
	2. Carbon footprint	Carbon footprint	276.70712 tonne CO2e / EUR M invested
	3. GHG intensity of investee companies	GHG intensity of investee companies	886.0784 tonne CO2e / EUR M revenue
	4. Exposure to companies active in the fossil fuel sector	Share of investments in companies active in the fossil fuel sector	1.54 %
5. Share of non-renewable energy consumption and production 6. Energy consumption intensity per high impact climate sector		Share of non-renewable energy consumption and non-renewable energy production of investee companies from non-renewable energy sources compared to renewable energy sources, expressed as a percentage	Consumption: 61.62 %
		Energy consumption in GWh per million EUR of revenue of investee companies, per high impact climate sector	Total: 0.51452935 GWh / EUR M revenue Sector C: 0.12411366 GWh / EUR M revenue
			Sector D: 9.996447 GWh / EUR M revenue
Biodiversity	7. Activities negatively affecting biodiversity-sensitive areas	Share of investments in investee companies with sites/operations located in or near to biodiversity- sensitive areas where activities of those investee companies negatively affect those areas	3.46 %
Water	8. Emissions to water	Tonnes of emissions to water generated by investee companies per million EUR invested, expressed as a weighted average	
Waste	9. Hazardous waste ratio	Tonnes of hazardous waste generated by investee companies per million EUR invested, expressed as a weighted average	0.16055922 tonne / EUR M invested

SOCIAL AND E	SOCIAL AND EMPLOYEE, RESPECT FOR HUMAN RIGHTS, ANTI-CORRUPTION AND ANTI-BRIBERY MATTERS			
Social and	10. Violations	Share of investments in investee companies	19.8 %	
employee	of UN Global	that have been involved in violations of the		
matters	Compact	UNGC principles or OECD Guidelines for		
	principles and	Multinational Enterprises		
	Organisation			
	for Economic			
	Cooperation			
	and			
	Development			
	(OECD)			
	Guidelines for			
	Multinational			
_	Enterprises			
	11. Lack of	Share of investments in investee companies	0 %	
	processes and	without policies to monitor compliance with		
	compliance	the UNGC principles or OECD Guidelines for		
	mechanisms to	Multinational Enterprises or		
	monitor	grievance/complaints handling mechanisms		
	compliance	to address violations of the UNGC principles		
	with UN Global	or OECD Guidelines for Multinational		
	Compact	Enterprises		
	principles and OECD			
	Guidelines for			
	Multinational			
-	Enterprises 12. Unadjusted	Average unadjusted gender pay gap of	9.52 %	
	gender pay gap	investee companies	9.52 %	
_	13. Board	Average ratio of female to male board	30.12 %	
	gender	members in investee companies	30.12 //	
	diversity	members in investee companies		
-	14. Exposure to	Share of investments in investee companies	0 %	
	controversial	involved in the manufacture or selling of	3 /3	
	weapons (anti-	controversial weapons		
	personnel			
	mines, cluster			
	munitions,			
	chemical			
	weapons and			
	biological			
	weapons)			
ADDITIONAL CLIMATE AND OTHER ENVIRONMENT-RELATED INDICATORS				
Emissions	4. Investments	Share of investments in investee companies	39.73 %	
	in companies	without carbon emission reduction initiatives		
	without carbon	aimed at aligning with the Paris Agreement		
	emission			
	reduction			
ADDITIONAL	initiatives	COCIAL AND ENADLOYEE DECREATED THE	DICUTE ANTI-CORPUSTION AND	
	ADDITIONAL INDICATORS FOR SOCIAL AND EMPLOYEE, RESPECT FOR HUMAN RIGHTS, ANTI-CORRUPTION AND ANTI-BRIBERY MATTERS			
Anti-	IVIATILICS			
	15. Lack of	Share of investments in entities without	2.4 %	
corruption		Share of investments in entities without policies on anti-corruption and antibribery	2.4 %	
corruption and anti-	15. Lack of		2.4 %	



### What were the top investments of this financial product?

The list includes the investments constituting the greatest proportion of investments of the financial product during the reference period which is: 01/01-2023 to 31/12-2023.

Largest investments 2023	Sector 2023	% Assets 2023	Country 2023
Novo Nordisk B	Health Care	6.8%	Denmark
Microsoft	Information Technology	5.1%	United States
Thermo Fisher Scientific	Health Care	4.9%	United States
TSMC	Information Technology	4.9%	Taiwan
VISA	Financials	4.9%	United States
HDFC Bank	Financials	4.0%	India
Alphabet C	Communication Services	3.5%	United States
Amazon.com	Consumer Discretionary	3.4%	United States
Nestle	Consumer Staples	3.3%	Switzerland
ASML	Information Technology	3.2%	Netherlands
Siemens	Industrials	3.1%	Germany
Sony Group	Consumer Discretionary	2.9%	Japan
Adobe	Information Technology	2.8%	United States
AIA Group	Financials	2.6%	Hong Kong
Procter & Gamble	Consumer Staples	2.6%	United States

Largest investments 2022	Sector 2022	% Assets 2022	Country 2022
HDFC	Financials	6.5%	India
Alphabet C	Communication Services	6.2%	United States
Thermo Fisher Scientific	Health Care	5.9%	United States
Novo Nordisk B	Health Care	5.9%	Denmark
Microsoft	Information Technology	5.1%	United States
Visa	Financials	5.0%	United States
Home Depot	Consumer Discretionary	4.6%	United States
Amazon.com	Consumer Discretionary	4.2%	United States
Sony Group	Consumer Discretionary	3.9%	Japan
Nestle	Consumer Staples	3.9%	Switzerland
NextEra Energy	Utilities	3.3%	United States
TSMC - ADR	Information Technology	3.2%	Taiwan

ASML	Information Technology	3.2%	Netherlands
AIA Group	Financials	3.1%	Hong Kong
Procter & Gamble	Consumer Staples	3.0%	United States


The top investments of the Strategy are calculated based on the average of the daily values of the Strategy.



### What was the proportion of sustainability-related investments?

#### What was the asset allocation?

Asset allocation describes the share of investments in specific assets.



- **#1** Aligned with E/S characteristics includes the investments of the financial product used to attain the environmental or social characteristics promoted by the financial product.
- **#2 Other** includes the remaining investments of the financial product which are neither aligned with the environmental or social characteristics, nor are qualified as sustainable investments.

	2023	2022
#1 Aligned with E/S	99.4%	99%
characteristics		
#2 Other	0.6%	1%

The investments of the Strategy mainly consist of equities. All equities are used to meet the environmental or social characteristics promoted by the Strategy, in accordance with the binding elements of the investment strategy (#1).

The remaining investments of the Strategy consist of cash held as ancillary liquidity (#2).

To comply with the EU Taxonomy, the criteria for fossil gas include limitations on emissions and switching to fully renewable power or low-carbon fuels by the end of 2035. For nuclear energy, the criteria include comprehensive safety and waste management rules.

Enabling activities directly enable other activities to make a substantial contribution to an environmental objective.

Transitional activities are economic activities for which low-carbon alternatives are not yet available and that have greenhouse gas emission levels corresponding to the best performance.

#### In which economic sectors were the investments made?

Sector	Weight
Transaction & Payment Processing Services	7.4%
Pharmaceuticals	7.4%
Systems Software	5.6%
Diversified Banks	5.6%
Life Sciences Tools & Services	5.4%
Interactive Media & Services	3.8%
Broadline Retail	3.8%
Unassigned	3.6%
Packaged Foods & Meats	3.6%
Semiconductor Materials & Equipment	3.5%
Industrial Gases	3.5%
Industrial Conglomerates	3.4%
Consumer Electronics	3.2%
Application Software	3.2%
Semiconductors	3.1%
Household Products	2.9%
Life & Health Insurance	2.9%
Building Products	2.8%
Health Care Supplies	2.7%
Electric Utilities	2.7%
Financial Exchanges & Data	2.7%
Electronic Equipment & Instruments	2.6%
Industrial Machinery & Supplies & Components	2.4%
Technology Hardware Storage & Peripherals	2.4%
Apparel Accessories & Luxury Goods	2.0%
Construction Machinery & Heavy Transportation	1.7%

Equipment	
Home Improvement Retail	1.6%
Consumer Staples Merchandise Retail	1.5%
Insurance Brokers	1.4%
Telecom Tower REITs	1.2%
Regional Banks	0.4%
Specialty Chemicals	0.1%



# To what extent were sustainable investments with an environmental objective aligned with the EU Taxonomy?

Taxonomy-aligned activities are expressed as a share of:

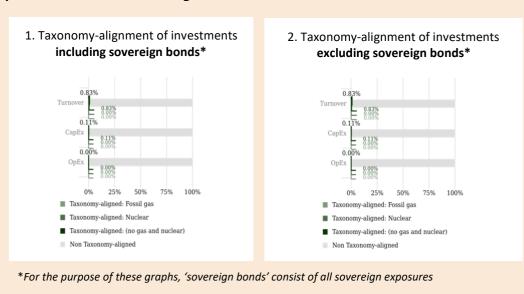
- turnover reflecting the share of revenue from green activities of investee companies
- capital expenditure (CapEx) showing the green investments made by investee companies, e.g. for a transition to a green economy.
- operational expenditure (OpEx) reflecting green operational activities of investee companies.

% of aligned investments	Enabling (An economic activity that enables other activities to contribute to an environmental objective)	Transition (Activities that are crucial to the economy but are not currently close to a net-zero carbon emission level)	Own Performance (An economic activity that is performed in an environmentally sustainable way)	
Climate Change Mitigation	<0.5%	<0.5%	<1%	
Climate Change Adaptation	0%	-	0%	
Biodiversity & Ecosystem	-	-	0%	
Pollution Prevention & Control	-	-	0%	
Water & Marine Resources	0%	-	0%	
Circular Economy	0%	-	0%	

		ancial product in with the EU Taxo	in fossil gas and/or ny <sup>1</sup> ?	nuclear en	ergy relat	ed activi	ties
	Ye	s:					
		In fossil gas	In nuclear energy				
<b>Y</b>	, No						

<sup>&</sup>lt;sup>1</sup> Fossil gas and/or nuclear related activities will only comply with the EU Taxonomy where they contribute to limiting climate change ("climate change mitigation") and do no significant harm to any EU Taxonomy objective- see explanatory note in the left hand margin. The full criteria for fossil gas and nuclear energy economic activities that comply with the EU Taxonomy are laid down in Commission Delegated Regulation (EU) 2022/1214.

The graphs below show in green the percentage of investments that were aligned with the EU Taxonomy. As there is no appropriate methodology to determine the taxonomy-alignment of sovereign bonds\*, the first graph shows the Taxonomy alignment in relation to all the investments of the financial product including sovereign bonds, while the second graph shows the Taxonomy alignment only in relation to the investments of the financial product other than sovereign bonds.



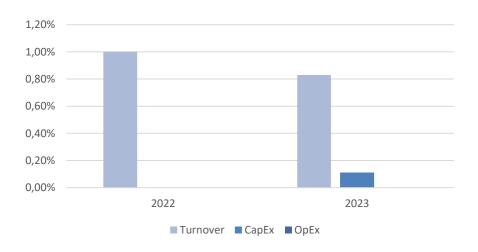
Where data is not available directly from the companies, estimated data is used from a third-party data provider.

Any compliance of the investments with the criteria under Article 3 of the EU Taxonomy has not been subject to an audit statement.

What was the share of investments made in transitional and enabling activities?

0.01% of the portfolio is aligned with the EU Taxonomy through transitional activities and 0.07% is aligned through enabling activities.

How did the percentage of investments that were aligned with the EU Taxonomy compare with previous reference periods?





## What investments were included under "other", what was their purpose and were there any minimum environmental or social safeguards?

Cash is held as ancillary liquidity. There are no minimum environmental or social safeguards. Investments under "other" are not used for hedging.



## What actions have been taken to meet the environmental and/or social characteristics during the reference period?

#### Sector exclusions and controversial weapons

During the reference period screenings were conducted at the time of a new investment and on a regular basis during the holding period to ensure that no investee companies exceeded the level of involvement in the sectors mentioned above. Morningstar Sustainalytics is utilised to conduct these monthly screenings.

Number of investee companies sold due to sector exclusions or controversial weapons			
2023	2022		
0	0		

#### **Principal Adverse Impacts**

As for the PAIs all investee companies have been screened regularly — and as a minimum once a year - during the holding period via a proprietary analysis tool. Where material adverse impacts have been identified in relation to an investee company, such impacts may form the basis for an engagement with the investee company.

The Strategy has considered principal adverse impacts on sustainability factors as part of its investment decision process as specified in the PAI statement of the Investment Manager.

The PAI statement is available at https://cworldwide.com/downloads/statement-on-principal-adverse-impacts-of-investment-decisions-on-sustainability-factors/

	2023
Amount of new PAI analysis made	30
Amount of updated PAI analysis	0

### **Active ownership**

Engagement is an integral part of the investment process. It is anchored directly with the portfolio management team responsible for the Strategy.

	2023	2022
Total numbers of engagement:	35	59
	Energy Management	Climate Change
Top 3 topics within Environment	Climate Change	Circular Economy
	Circular Economy	Water Management
	Selling Practices & Product Labelling	Employee Engagement, Diversity & Inclusion
Top 3 topics within Social	Labour Practices	Employee Health & Safety
	Employee Engagement, Diversity & Inclusion	Product Quality & Safety
Top 3 topics within Governance	Strategy ESG Integration & Reporting	Strategy Competitive Behaviour
Governance	Competitive Behaviour	ESG Integration & Reporting

All general meetings of investee companies have been monitored and voting rights were exercised.

Proxy Voting –	2023		2022	
<b>Overview Statistics</b>				
<b>Meetings Voted</b>	100%	31	100%	28
<b>Proposals Voted</b>	100%	520	100%	459
Meetings with at	35%	_	24%	
least one vote				
against				
management				
<b>Proposal Categories</b>	57%	Board Related	49%	Director
(Top 3)				Election
	14%	Compensation	13%	Discharge
	11%	Audit/Financials	6%	Auditor
				Related