Template periodic disclosure for the financial products referred to in Article 8, paragraphs 1, 2 and 2a, of Regulation (EU) 2019/2088 and Article 6, first paragraph, of Regulation (EU) 2020/852

Sustainable

investment means an investment in an economic activity that contributes to an environmental or social objective, provided that the investment does not significantly harm any environmental or social objective and that the investee companies follow good governance practices.

The EU Taxonomy is a classification system laid down in Regulation (EU) 2020/852 establishing a list of environmentally sustainable economic activities. That Regulation does not lay down a list of socially sustainable economic activities. Sustainable investments with an environmental objective might be aligned with the Taxonomy or not.

Product name: C WORLDWIDE HEALTHCARE SELECT Legal entity identifier: 967600QIGO353E50TF04 Reference period: 01/01/2023 to 31/12/2023

Environmental and/or social characteristics

Did this financial product have a sustainable investment objective?		
• • 🗖 Yes	• X No	
It made sustainable investments with an environmental objective:%	☐ It promoted Environmental/Social (E/S) characteristics and while it did not have as its objective a sustainable investment, it had a proportion of% of sustainable investments	
in economic activities that qualify as environmentally sustainable under the EU Taxonomy	with an environmental objective in economic activities that qualify as environmentally sustainable under the EU Taxonomy	
in economic activities that do not qualify as environmentally sustainable under the EU Taxonomy	with an environmental objective in economic activities that do not qualify as environmentally sustainable under the EU Taxonomy	
	with a social objective	
It made sustainable investments with a social objective: %	It promoted E/S characteristics, but did not make	



To what extent were the environmental and/or social characteristics by this financial product met?

The Strategy promoted environmental and social characteristics by considering Principal Adverse Impacts (PAI) on sustainability factors (**Principal Adverse Impacts**). The Principal Adverse Impacts Indicators are specified in the Principal Adverse Impacts Statement of the Investment Manager (**the Principal Adverse Impact Statement**). This analysis has been conducted prior to every new investment made.

The Strategy promoted environmental and social characteristics by avoiding investments in companies which at the time of the initial investment in the opinion of the Investment Manager of the Strategy are non-compliant with the 10 principles of the UN Global Compact **(UN Global Compact)**.

The Strategy promoted social characteristics by avoiding investments in investee companies involved in controversial weapons (**Controversial weapons**). This has been screened for on a monthly basis.

The Strategy promoted environmental and social characteristics by avoiding investments in companies exceeding a certain level of involvement in military contracting, small arms, adult entertainment, alcoholic beverages, gambling, tobacco products, oil & gas, thermal coal, oil sands and shale energy (**Sector exclusions**). This has been screened for on a monthly basis.

How did the sustainability indicators perform?

Principal Adverse Impacts: Please see the table in the "How did this financial product consider principal adverse impacts on sustainability factors?" section below.

UN Global Compact: All investee companies were screened at the time of the initial investment via a third-party data provider, Morningstar Sustainalytics. In the opinion of the Investment Manager of the Strategy no companies were non-compliant with the 10 principles of the UN Global Compact at the time of investment.

Controversial weapons: Before an investment was made in an investee company and regularly during the holding period the Strategy has conducted screening of the activities of each investee company to avoid investments in companies involved in controversial weapons. No investee companies involved in controversial weapons were identified via the regular screenings during the holding period.

Sector exclusions: Before an investment was made in an investee company and regularly during the holding period the Strategy has conducted screening of the activities of each investee company to avoid investments in companies exceeding a certain level of involvement in specific activities. No investee companies exceeding such level of involvement in specific activities were identified via the regular screenings during the holding period.

Companies that were non-compliant with UNGC	
2023	2022
0	0

	Controversial weapons				
Activities	Description of Activities	Level of Involvement	Companies Exceeding Level of Involvement 2023	Companies Exceeding Level of Involvement 2022	
Controversial	Companies involved in the core weapon system of controversial weapons, or components or services of the core weapon system that are considered tailormade and essential for the lethal use of the weapon.	0%	0	0	
Weapons	Companies providing components or services for the core weapon system of controversial weapons, which are either not considered tailor-made or not essential to the lethal use of the weapon	0%	0	0	

Sustainability indicators measure how the sustainable objectives of this financial product are

attained.

Sector exclusions				
Activities	Description of Activities	Level of Involvement	Companies Exceeding Level of Involvement 2023	Companies Exceeding Level of Involvement 2022
Military Contracting	Companies manufacturing military weapon systems or integral, tailor-made components of these weapons.	5%	0	0
	Company providing tailor- made products or services that support military weapons	5%	0	0
	Companies involved in the manufacturing, distribution, sale, or retail sale of assault weapons.	5%	0	0
Small Arms	Companies involved in the manufacturing, distribution, sale or retail sale of small arms or key components to small arms.	5%	0	0
Adult Entertainment	Companies involved in the production of adult entertainment or owning or operating entertainment establishments.	0%	0	0
	Companies involved in the distribution of adult entertainment materials.	5%	0	0
Alcoholic Beverages	Companies involved in the manufacturing, distribution, or retail sale of alcoholic beverages or in supplying alcohol-related products or services to alcoholic beverage manufacturers.	5%	0	0
Gambling	Companies owning or operating gambling establishments, manufacturing specialized equipment used exclusively for gambling or providing supporting products or services to gambling operations.	5%	0	0
	Companies involved in the manufacturing of tobacco products.	0%	0	0
Tobacco Products	Companies involved in the distribution or retail sale of tobacco products or in the supply of tobaccorelated products or services.	5%	0	0
Oil & Gas	Companies involved in oil and gas exploration, production, refining, transportation, or storage.	0%	0	0

	Companies involved in the generation of electricity from oil or gas.	25%	0	0
	Companies involved in thermal coal extraction.	0%	0	0
Thermal Coal	Companies involved in the generation of electricity from thermal coal.	5%	0	0
Oil Sands	Companies involved in oil sands extraction.	0%	0	0
Shale Energy	Companies involved in shale energy exploration or production.	0%	0	0

... and compared to previous periods?

The characteristics that are comparable to a previous period are sector exclusions, controversial weapons, and UN Global Compact. It is noteworthy that during the previous period, there were no investee companies exceeding the level of involvement, and this compliance record continues into the present period.

Please see the table in the "How did the sustainability indicators perform?" section above for further details.

The sustainability indicators are not subject to an audit statement or other review by a third party, including for historical comparisons.

Principal adverse

impacts are the most significant negative impacts of investment decisions on sustainability factors relating to environmental, social and employee matters, respect for human rights, anticorruption and antibribery matters. The EU Taxonomy sets out a "do not significant harm" principle by which Taxonomyaligned investments should not significantly harm EU Taxonomy objectives and is accompanied by specific Union criteria.

The "do no significant harm" principle applies only to those investments underlying the financial product that take into account the Union criteria for environmentally sustainable economic activities. The investments underlying the remaining portion of this financial product do not take into account the Union criteria for environmentally sustainable economic activities.

Any other sustainable investments must also not significantly harm any environmental or social objectives.



How did this financial product consider principal adverse impacts on sustainability factors?

Principal adverse impacts were identified, prioritised, and assessed from a materiality perspective relevant to the specific investment strategy of the Strategy. A proprietary analysis tool based on Principal Adverse Impacts Indicators was applied.

In addition, the Strategy has considered principal adverse impacts through active ownership. Where material adverse impacts have been identified in relation to an investee company, such impacts have in some cases formed the basis for an engagement with the investee company.

The principal adverse impacts of an investee company have been integrated into the investment decision-making process along with other factors such as financial and commercial factors and sustainability risks.

Adverse sustainability indicator		Metric	Impact 2023
CLIMATE AND	OTHER ENVIRON	MENT-RELATED INDICATORS	
Greenhouse	1. GHG	Scope 1 GHG emissions	3560.9568 tonne CO2e
gas emissions	emissions	Scope 2 GHG emissions	4605.3877 tonne CO2e
		From 1 January 2023, Scope 3 GHG emissions	92530.48 tonne CO2e
		Total GHG emissions	98682.81 tonne CO2e
	2. Carbon footprint	Carbon footprint	18.549438 tonne CO2e / EUR M invested
	3. GHG intensity of investee companies	GHG intensity of investee companies	109.90986 tonne CO2e / EUR M revenue
	4. Exposure to companies active in the fossil fuel sector	Share of investments in companies active in the fossil fuel sector	0 %
	5. Share of non- renewable energy consumption and production	Share of non-renewable energy consumption and non-renewable energy production of investee companies from non-renewable energy sources compared to renewable energy sources, expressed as a percentage	Consumption: 64.58 %
	6. Energy consumption intensity per high impact climate sector	Energy consumption in GWh per million EUR of revenue of investee companies, per high impact climate sector	Total: 0.041236192 GWh / EUR M revenue Sector C: 0.041236192 GWh / EUR M revenue
Biodiversity	7. Activities negatively affecting biodiversity- sensitive areas	Share of investments in investee companies with sites/operations located in or near to biodiversity- sensitive areas where activities of those investee companies negatively affect those areas	0 %
Water	8. Emissions to water	Tonnes of emissions to water generated by investee companies per million EUR invested, expressed as a weighted average	4.249077e-7 tonne / EUR M invested
Waste	9. Hazardous waste ratio	Tonnes of hazardous waste generated by investee companies per million EUR invested, expressed as a weighted average	0.056776393 tonne / EUR M invested

SOCIAL AND EMPLOYEE, RESPECT FOR HUMAN RIGHTS, ANTI-CORRUPTION AND ANTI-BRIBERY MATTERS			
Social and employee matters	10. Violations of UN Global Compact	Share of investments in investee companies that have been involved in violations of the UNGC principles or OECD Guidelines for	1.75 %
	principles and Organisation for Economic	Multinational Enterprises	
	Cooperation and Development (OECD)		
	Guidelines for Multinational Enterprises		
	11. Lack of processes and compliance	Share of investments in investee companies without policies to monitor compliance with the UNGC principles or OECD Guidelines for	3.41 %
	mechanisms to monitor compliance	Multinational Enterprises or grievance/complaints handling mechanisms to address violations of the UNGC principles	
	with UN Global Compact principles and OECD	or OECD Guidelines for Multinational Enterprises	
	Guidelines for Multinational Enterprises		
	12. Unadjusted gender pay gap	Average unadjusted gender pay gap of investee companies	5.84 %
	13. Board gender diversity	Average ratio of female to male board members in investee companies	33.25 %
	14. Exposure to controversial weapons (anti-	Share of investments in investee companies involved in the manufacture or selling of controversial weapons	0 %
	personnel mines, cluster munitions,		
	chemical weapons and biological weapons)		
ADDITIONAL	1 1	IER ENVIRONMENT-RELATED INDICATORS	
Emissions	4. Investments in companies	Share of investments in investee companies without carbon emission reduction initiatives	67.96 %
	without carbon emission reduction	aimed at aligning with the Paris Agreement	
ADDITIONAL ANTI-BRIBER		SOCIAL AND EMPLOYEE, RESPECT FOR HUMAN I	RIGHTS, ANTI-CORRUPTION AND
Anti- corruption	15. Lack of anti-corruption	Share of investments in entities without policies on anti-corruption and antibribery	0.46 %
and anti- bribery	and anti- bribery policies	consistent with the United Nations Convention against Corruption	



What were the top investments of this financial product?

The list includes the investments constituting the greatest proportion of investments of the financial product during the reference period which is: 01/01-2023 to 31/12-2023.

Largest investments 2023	Sector 2023	% Assets 2023	Country 2023
Novo Nordisk B	Health Care	9.1%	Denmark
AstraZeneca	Health Care	8.8%	United Kingdom
Intuitive Surgical	Health Care	5.4%	United States
Thermo Fisher Scientific	Health Care	5.2%	United States
Dexcom	Health Care	4.8%	United States
Roche Holding	Health Care	4.3%	Switzerland
Horizon Therapeutics	Health Care	4.2%	Ireland
Exact Sciences Corp	Health Care	4.1%	United States
Vertex Pharmaceuticals	Health Care	3.9%	United States
Anthem	Health Care	3.8%	United States
Humana	Health Care	3.2%	United States
Edwards Lifesciences	Health Care	3.1%	United States
Centene	Health Care	2.9%	United States
BioMarin Pharmaceutical	Health Care	2.8%	United States
Natera	Health Care	2.6%	United States

Largest investments 2022	Sector 2022	% Assets 2022	Country 2022
AstraZeneca	Health Care	8.0%	United Kingdom
Novo Nordisk B	Health Care	7.4%	Denmark
Thermo Fisher Scientific	Health Care	5.7%	United States
Roche Holding	Health Care	5.4%	Switzerland
Elevance Health	Health Care	4.6%	United States
Horizon Therapeutics	Health Care	3.8%	United States
Intuitive Surgical	Health Care	3.8%	United States
Centene	Health Care	3.7%	United States
Vertex Pharmaceuticals	Health Care	3.6%	United States
Dexcom	Health Care	3.6%	United States
Edwards Lifesciences	Health Care	3.5%	United States


Humana	Health Care	3.4%	United States
Novocure	Health Care	2.9%	United States
Axonics	Health Care	2.8%	United States
Align Technology	Health Care	2.6%	United States

The top investments of the Strategy are calculated based on the average of the daily values of the Strategy.

What was the proportion of sustainability-related investments?

What was the asset allocation?

Asset allocation describes the share of investments in specific assets.



#1 Aligned with E/S characteristics includes the investments of the financial product used to attain the environmental or social characteristics promoted by the financial product.

#2 Other includes the remaining investments of the financial product which are neither aligned with the environmental or social characteristics, nor are qualified as sustainable investments.

	2023	2022
#1 Aligned with E/S	97.48%	97.4%
characteristics		
#2 Other	2.52%	2.6%

The investments of the Strategy mainly consist of equities. All equities are used to meet the environmental or social characteristics promoted by the Strategy, in accordance with the binding elements of the investment strategy (#1).

The remaining investments of the Strategy consist of cash held as ancillary liquidity (#2).

To comply with the EU Taxonomy, the criteria for **fossil gas** include limitations on emissions and switching to fully renewable power or low-carbon fuels by the end of 2035. For **nuclear energy**, the criteria include comprehensive safety and waste management rules.

Enabling activities

directly enable other activities to make a substantial contribution to an environmental objective.

Transitional activities are economic activities for which low-carbon alternatives are not yet available and that have greenhouse gas emission levels corresponding to the best performance.

In which economic sectors were the investments made?

Sector	Weight
Health Care Equipment	27.6%
Biotechnology	23.1%
Pharmaceuticals	22.5%
Managed Health Care	10.0%
Life Sciences Tools & Services	7.0%
Unassigned	4.8%
Health Care Supplies	2.6%
Health Care Services	1.9%
Health Care Technology	0.5%




Taxonomy-aligned activities are expressed as a share of: - turnover reflecting the share of revenue from green activities of investee companies - capital expenditure (CapEx) showing the green investments made by investee companies, e.g. for a transition to a green economy. - operational expenditure (OpEx)

expenditure (OpEx) reflecting green operational activities of investee companies.

To what extent were sustainable investments with an environmental objective aligned with the EU Taxonomy?


% of aligned investments	Enabling (An economic activity that enables other activities to contribute to an environmental objective)	Transition (Activities that are crucial to the economy but are not currently close to a net-zero carbon emission level)	Own Performance (An economic activity that is performed in an environmentally sustainable way)
Climate Change Mitigation	0%	0%	0%
Climate Change Adaptation	0%	-	0%
Biodiversity & Ecosystem	-	-	0%
Pollution Prevention & Control	-	-	0%
Water & Marine Resources	0%	-	0%
Circular Economy	0%	-	0%

Did this financial product invest in fossil gas and/or nuclear energy related activities complying with the EU Taxonomy¹?



¹ Fossil gas and/or nuclear related activities will only comply with the EU Taxonomy where they contribute to limiting climate change ("climate change mitigation") and do no significant harm to any EU Taxonomy objective- see explanatory note in the left hand margin. The full criteria for fossil gas and nuclear energy economic activities that comply with the EU Taxonomy are laid down in Commission Delegated Regulation (EU) 2022/1214.

The graphs below show in green the percentage of investments that were aligned with the EU Taxonomy. As there is no appropriate methodology to determine the taxonomy-alignment of sovereign bonds^{*}, the first graph shows the Taxonomy alignment in relation to all the investments of the financial product including sovereign bonds, while the second graph shows the Taxonomy alignment only in relation to the investments of the financial product other than sovereign bonds.



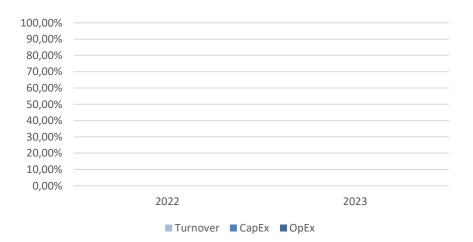
Where data is not available directly from the companies, estimated data is used from a third-party data provider.

Any compliance of the investments with the criteria under Article 3 of the EU Taxonomy has not been subject to an audit statement.

What was the share of investments made in transitional and enabling activities?

The product does not have any alignment with the EU Taxonomy.

How did the percentage of investments that were aligned with the EU Taxonomy compare with previous reference periods?





What investments were included under "other", what was their purpose and were there any minimum environmental or social safeguards?

Cash is held as ancillary liquidity. There are no minimum environmental or social safeguards. Investments under "other" are not used for hedging.



What actions have been taken to meet the environmental and/or social characteristics during the reference period?

Sector exclusions and controversial weapons

During the reference period screenings were conducted at the time of a new investment and on a regular basis during the holding period to ensure that no investee companies exceeded the level of involvement in the sectors mentioned above. Morningstar Sustainalytics is utilised to conduct these monthly screenings.

Number of investee companies sold due to sector exclusions or controversial weapons				
2023	2022			
0	0			

Principal Adverse Impacts

As for the PAIs all investee companies have been screened regularly – and as a minimum once a year - during the holding period via a proprietary analysis tool. Where material adverse impacts have been identified in relation to an investee company, such impacts may form the basis for an engagement with the investee company.

The Strategy has considered principal adverse impacts on sustainability factors as part of its investment decision process as specified in the PAI statement of the Investment Manager.

The PAI statement is available at https://cworldwide.com/downloads/statement-on-principal-adverse-impacts-of-investment-decisions-on-sustainability-factors/

	2023
Amount of new PAI analysis made	3
Amount of updated PAI analysis	34

Active ownership

Engagement is an integral part of the investment process. It is anchored directly with the portfolio management team responsible for the Strategy.

	2023	2022
Total numbers of engagement:	16	13
	Recycling	Climate Change
Ton 2 tonics within	Waste	Energy
Top 3 topics within Environment	Management	Management
Environment	Climate Change	Water
		Management
		Employee
	Selling Practices &	Engagement,
	Product Labelling	Diversity &
Top 2 topics within Cocial		Inclusion
Top 3 topics within Social	Access &	Selling Practices
		& Product
	Affordability	Labelling
	Labour Practices	Human Rights
	Strategy	Strategy
Top 2 topics within	Competitive	Business Ethics
Top 3 topics within	Behaviour	
Governance		ESG Integration
	Capital Structure	& Reporting

All general meetings of investee companies have been monitored and voting rights were exercised.

Proxy Voting –	2023		2022	
Overview Statistics				
Meetings Voted	100%	38	100%	39
Proposals Voted	100%	395	100%	375
Meetings with at	40%		31%	
least one vote				
against				
management				
Proposal Categories	59%	Board Related	62%	Director
(Top 3)				Election
	19%	Compensation	10%	Remuneration
				Policy &
				Implementation
	11%	Audit/Financials	10%	Audit Related